

Hall Effect Sensor IC with Complementary Output Drivers and Frequency Generator

Features:

- Operate from 2.8V to 20V supply voltage.
- On-chip Hall sensor.
- Internal bandgap regulator allows temperature compensated operations and a wide operating voltage range.
- High output sinking capability up to 400mA for driving large load.
- Lower current change rate reduces the peak output voltages during switching.
- Available in rugged low profile SOT-25, SIP-4L,SIP-5L packages.
- Built-in **FG** output.
- Built-in protection diode for reverse power supply fault.

General Description:

WSH41FC is designed to integrate Hall sensor with complementary output drivers and frequency generator together on the same chip, it is suitable for speed measurement, revolution counting, positioning, and DC brushless motors. It includes a temperature compensated voltage regulator, a differential amplifier, a Hysteresis controller, two open-collector output drivers capable of sinking 400mA current load and an open-collector frequency generator capable of sinking 10mA current load. An on-chip protection diode is implemented to prevent reverse power fault.

The temperature-dependent bias increases the supply voltage of the hall plates and adjusts the switching points to the decreasing induction of magnets at higher temperatures. Subsequently, the open collector output switches to the appropriate state. WSH41FC are rated for operation over temperature range from -20° C to 125° C and voltage ranges from 2.8V to 20V.

In SOT-25 package, the built-in FG function can save fan system a lot of cost. It is a very economical solution when fan system need FG signal.



Pin Descriptions: SOT-25

Name	P/I/O	Pin#	Description
VDD	P	1	Positive Power Supply
Vss	P	2	Ground
FG	О	3	Frequency Generator
OUT2	О	4	Output Pin 2
OUT1	0	5	Output Pin 1

Pin Descriptions: SIP-4L

Name	P/I/O	Pin#	Description
Vcc	P	1	Positive Power Supply
OUT1	О	2	Output Pin #1
OUT2	О	3	Output Pin #2
Vss	P	4	Ground

Pin Descriptions: SIP-5L

Name	P/I/O	Pin#	Description
Vcc	P	1	Positive Power Supply
OUT1	О	2	Output Pin #1
OUT2	О	3	Output Pin #2
FG	O	4	Frequency Generator
Vss	P	5	Ground

Absolute Maximum Rating (at Ta=25°C)

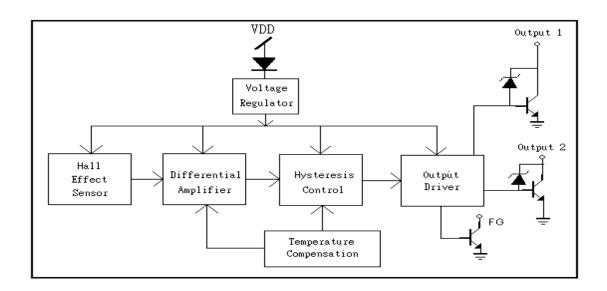
Supply Voltage		:	20V	
Output / FG breakdown Voltage		/Vfg	25V	
Magnetic flux density			Unlimited	
Reverse Protection Voltage			20V	
Output Current continuous	Ic		300mA	
Hold current	Ih		400mA	
Peak current	Ip		800mA	
FG ON Current (continuous)			20mA	
Operating Temperature Range			(-20°C to +125°C)	
Storage Temperature Range			(-65°C to +150°C)	
Package Power Dissipation			350mw for SOT-25	
			500mw for SIP-4L	



SIP-5L **Electrical Characteristics:** (T=+25°C, Vcc=2.8V to 20V)

Characteristic	Symbol	Test Conditions	Min	Тур	Max	Units
Supply Voltage	Vcc	_	2.8	_	20	V
Output Saturation	Vout(sat)	Vcc=20V, Ic=200mA		0.2	0.4	V
Voltage		B > Bop				
FG Saturation	Vfg(sat)	Vcc=20V, If=10mA		0.15	0.4	V
Voltage		B > Bop				
Output Leakage	Ileakage	Vcc=20V, B < Brp	_	< 0.1	10	UA
Current						
Supply Current	Isupply	Vcc=20V, Output &		14	25	MA
		FG Open				
Output / FG Rising	Tr	Vcc=12V, RL=820 Ω		3.0	10	Us
Time		CL=20Pf				
Output / FG Falling	Tf	Vcc=12V, RL=820Ω		0.3	1.5	Us
Time		CL=20Pf				
Output / FG Time	∆t	Vcc=12V, RL=820 Ω		0.3	3	Us
Differential		CL=20Pf				

Function Block:





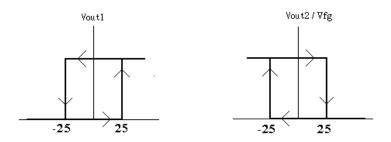
Magnetic Characteristics:

Characteristics	Symbol	Quantity		$Ta = -20^{\circ}C \text{ to } +90^{\circ}C$		Unit
Characteristics	Symbol		Min	Typ.	Max	
		Grade A		30	50	
Operate Point	Bop	Grade B		40	70	Gauss
		Grade C		70	120	
		Grade A	-50	-30		
Release Point	Brp	Grade B	-70	-40		Gauss
		Grade C	-120	-70		
Hysteresis Window	Bop-Brp			40	150	Gauss

Ordering Information:

SIP- 4L: WSH41FC-XPAN	Elec. Grade		
SIP- 5L: WSH41FC-XPCN	SIP-4L & SIP-5L:		
SOT-25: WSH41FC-XPDN□	1: A Grade (50 Gauss)		
Γ	2: B Grade (70 Gauss)		
	3: C Grade (120 Gauss)		
Elec. Grade	SOT-25:		
N: No-Lead process	1: A Grade (50 Gauss)		
	2: B Grade (70 Gauss)		

WSH41FC Complementary Output1 vs.Output2/Vfg

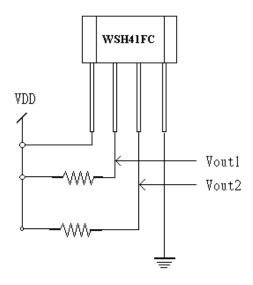


Magnetic Flux Density in Gauss

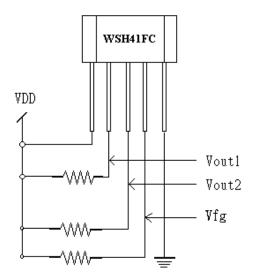


Test Circuit:

SIP-4L



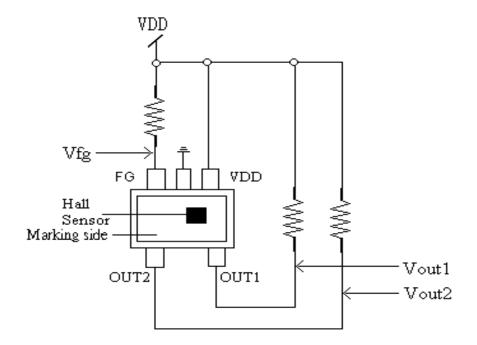
SIP-5L







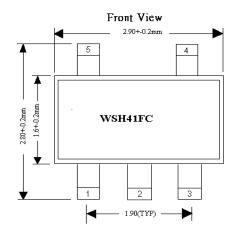
SOT-25

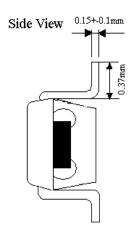


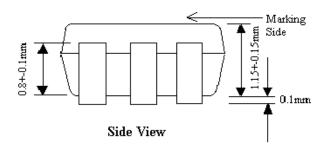


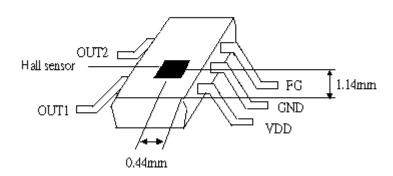
Package Information:

SOT-25











SIP-4L

Package Dimension Hall Sensor Location Top View 5.15 45° **Front View Side View** 1.75+-_ 5.22 +- 0.1mm → 0.81+-0.1mm 0.05 mm 4.2 +- 0.1mm -> Hall WSH41FC Sensor –>1 K 0.4mm 14.30 +- 1.0mm 0.82mm 0.40+- 0.05mm 1.27+- 0.45+-0.03mm 0.05mm 4.26+- 0.03mm **Bottom View** Marking Site



SIP-5L

Package Dimension Hall Sensor Location - Top View 45° **Front View** Side View 1.75+-5.22 +- 0.1mm \rightarrow 0.71+-0.1mm 0.05 mm -4.2 +- 0.1mm→ 3.65 +- 0.1mm 0.4 mmHall <u> 4</u> WSH41FC Sensor 1.42 +- 0.2mm 0.4mm 14.30 +- 1.0mm 0.802mm K-) - K-0.95+- 0.38+-0.03mm 0.03mm 0.38+-0.03mm 3.8+-0.03mm **Bottom View** Marking Site



Application Circuit:

SOT-25

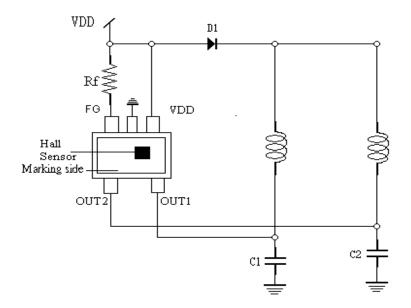


Figure 1.

SIP-4L

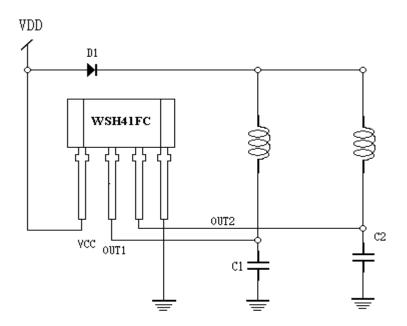




Figure 2.

SIP-5L

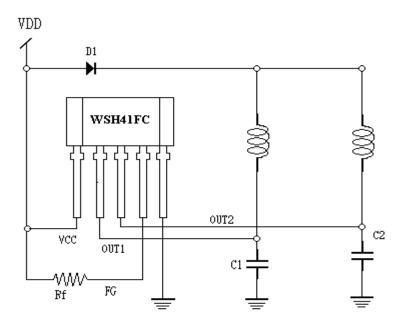


Figure 3.



Additional Information:

한국 대리점 : ㈜디웰전자 (Diwell Electronics Co., Ltd.)

경기도 군포시 당정동 358 군포창업보육센터 202호

202, Kunpo Business Incubator Center, 358,

Dangjung-Dong, Gunpo-City, Gyeonggi-Do, South Korea

Phone: 070-8235-0820 (+82-70-8235-0820) Fax: 031-429-0821 (+82-31-429-0821)

기술 및 구매 문의 email: expoeb2@diwell.com,

dsjeong@diwell.com